

Think Automation and beyond...



IDEC Power Supplies

The Best Power Supplies in the World!

Do you need to conserve panel space? Would you like to save money while you're doing it? IDEC has the answer. With the introduction of the new 10W and 15W models to the PS5R Slim Line power supplies, not only do you get lower wattage at a lower cost, but you also benefit from a compact design. Lightweight and slim, the 15W model is just 90mm x 22.5mm x 95mm and has a wide variety of mounting directions to give you added flexibility within your panel. 10W models are 5VDC, while 15W models have the option of 12 or 24VDC.

30W, 60W, 90W, 120W and 240W models are also available. The 120W model is only 50mm wide and even the 240W is only 80mm wide (50% smaller in size compared to standard DIN rail power supplies). With an adjustable output

voltage and monitoring features such as a DC On and DC Low indicators, this series gives the power of control back to you.

IDEC Slim Line power supplies are a great alternative to linear power supplies. They are compact and offer high performance with an efficiency rating over 80%, output ripple of less than 1% peak-to-peak, and universal AC/DC inputs that give you the flexibility of worldwide usage. In contrast, Linear power supplies usually have low efficiency ratings of 40-50%, inputs that are not always universal, and are typically twice the size and weight of standard switching power supplies.

When the semiconductor industry created the requirement for SEMI F47-approved equipment

to be used in semiconductor fabrication machinery, IDEC became the first company to feature the "SEMI F47 certified" mark on its power supplies. The 120W and 240W models are designed to ensure protection and immunity from interruptions due to voltage sags, saving production time and cost.

IDEC also offers a broad selection of standard PS5R DIN rail power supplies that range from 7.5W to 240W and PS3L metal frame power supplies ranging from 10W to 300W. All are DIN rail or direct surface mountable, equipped with overload protection, universal inputs, and approved for industrial applications worldwide.



Worldwide Approvals

IDEC power supplies are designed for superior operation and performance, providing flexibility and versatility. The universal inputs and the organizational approvals certify that IDEC power supplies can provide service worldwide.



Quality

All IDEC power supplies are UL508 listed, which allow 100% full load operation. There's no need to oversize and derate the power supply. The spring-up screw terminals and easy installation combined with this rating, mean significant savings in money and time for the end user.



Safety

PS5R Slim Line power supplies are approved for use in Class 1, Div. 2 hazardous locations. Listed to the UL1604 standard, these models can be used in environments where harmful vapors, gases or explosive materials are found.





Only 22.5mm









Easy-to-use, Convenient and Reliable

Universal (AC/DC) Input

All power supplies have a wide input range, which can easily integrate into industrial applications all over the world. Use the auto adjustments to set the power supply to the correct input power.

Fast and Easy Installation

IDEC power supplies can quickly snap onto a DIN rail with built-in DIN rail clips that require no additional brackets. They can also be directly mounted on a panel, which means installation is a snap.

The PS5R Standard and Slim series power supplies are spring-up terminal types that allow easy installation of ring lugs.

Overload Protection

All IDEC power supplies are designed with overcurrent and overvoltage protection to eliminate power supply or equipment damage. With overcurrent protection, the output voltage automatically drops to zero due to excessive current. When the load returns to a normal level, normal output voltage is restored. With overvoltage protection, the power shuts down when an overvoltage occurs. Only a manual reset can turn the power back on.

IP Protection

All terminals on the IDEC power supplies are IP20 (Fingersafe).

SEMI F47 (for 120W & 240W Slim Line only)

The semiconductor industry requires SEMÍ F47 approved equipment to be used in semiconductor fabrication machinery. The EIAC Corp. is a third party agency and a global leader in conducting voltage sag testing on semiconductor equipment. They certified the 120W and 240W to the SEMI F47 standard.

Class I, Div. 2 (UL 1604)

All PS5R Slim Line power supplies are approved for use in Class I, Div. 2 environments. They can be used in hazardous locations where flammable liquids, gases, and vapors exist or are normally confined within closed containers.

NEC Class 2 (UL 1310)

The 10W, 15W, 30W and 60W PS5R Slim Line power supplies are listed according to UL1310, making them compliant to the NEC (National Electric Code) Class 2 rating. For UL1310, the output of the power supplies must be less than 100V AC (under all conditions), have electric shock protection and meet the National Fire Protection Association standards.

SELV

All IDEC power supplies are SELV (Safety Extra Low Voltage) compliant. For safety purposes, regulatory agencies defined the highest voltage a person can sustain, without causing any injury, at approximately 30V AC or 42.4V DC.



Designed with Accessibility and Convenience in Mind

DC Low Indicator (15W, 120W & 240W Slim Line Only)


The indicator turns on when the output voltage drops below 80% of the rated value. This assists in troubleshooting power supply problems.

DC ON Indicator

The indicator turns on when the unit is powered up. This is a convenient way to know when the power supply is receiving power.

Output Voltage Adjustment

The output voltage can be easily adjusted within \pm 10% of the rated voltage.



Universal Inputs

The power inputs have a range of 85-264V AC to 100-350V DC, and automatically adjust to the correct input power. This makes IDEC power supplies suitable for use anywhere in the world. Power factor correction has also been included to minimize harmonic distortion, resulting in a longer operating life and increased reliability. The power supplies come with spring-up, fingersafe screw terminals.

Long Life Expectancy

IDEC power supplies are very reliable, with a life expectancy of 70,000 hrs. (minimum) or longer, depending on usage.


Output Channel

With very low output ripples of less than 1% peak to peak, the 120W and 240W power supplies are some of the best in the industry. The output comes with overload protection that avoids damaging the power supply and the spring-up, fingersafe, screw terminals add a level of safety and ease for the user. The 240W power supply also has the convenience of two output terminals.



Fingersafe, Spring-up Screw Terminals

Don't worry about losing screws or getting an inadvertent shock from a terminal. The terminals are Captive spring-up screws, which makes using them as easy as pushing a screw down and tightening it. They are shock and vibration resistant, and work with ring lugs, fork connectors or stripped wire connections. The terminals are rated IP20 (when tightened) meaning they are recessed to keep fingers and objects from touching the input contacts.





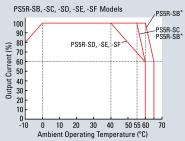
Ventilation Grill

Provides cooling for the power supply and prevents small objects from falling into the power supply circuitry.

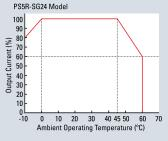
69 69

Safety Charts

Derating Curves



Output Derating PS5R-SB, -SC, -SD, -SE, -SF



Output Derating PS5R-SG

All IDEC Slim Line power supplies are listed to UL508, which allows operation at 100% capacity inside a panel. This eliminates the need to use oversize power supplies or utilize two power supplies derated at 50% of their rated output.

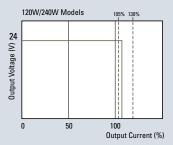
The charts above show that the PS5R Slim 10W and 15W (at 60°C),

30W/60W/90W (at 55°C), 120W (at 40°C), and 240W (at 45°C) meet the ambient temperature required by UL508 and EN60950 standards to operate at an output current of 100%. The output current starts to derate beyond the required temperature.

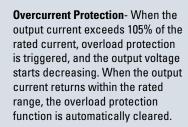


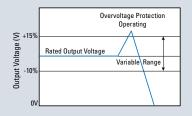
Overload Protection

Overload protection prevents the power supply from being damaged when an overload occurs. There are two kinds of protection.



Overcurrent Protection PS5R-SF, -SG

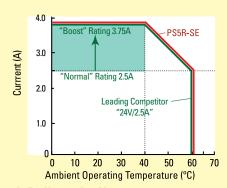




Overvoltage Protection- When the output voltage of the power supply rises to 120% or more of the rated value, the output will shut off. To restore power, only manual reset is available which is an advantage in troubleshooting.

Overvoltage Protection

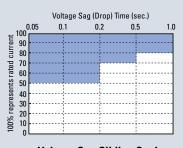
PS5R-SE 90W/3.75A/24V DC versus the Leading Competitor Standard derating curve (operating temperature vs. output current)



Don't Believe the Hype

Other companies use slick marketing to sell you 60W power supplies with a "BOOST," but what they don't tell you is that these are merely 90W power supplies that have been renamed to fool you into thinking they have a unique feature. IDEC 90W power supplies are just what they claim, 90W power supplies. The truth is IDEC led the market by incorporating UL508 DIN rail mount power supplies as a standard product. Don't let the other guys pull a fast one on you by claiming to provide features that just aren't true, or even possible. See what IDEC has to offer, no strings attached.

SEMI-F47 Approved



Voltage Sag Sliding Scale PS5R-SF, -SG

The SEMI F47 (Semiconductor Processing Equipment Voltage Sag Immunity) defines the minimum voltage sag ride-through requirements for semiconductor processing, automated test equipment, and other equipment. It requires that the equipment be able to tolerate voltage sags on an AC power line without interrupting operations. This avoids the loss of production and money.

The graph shows how the equipment must tolerate sags to 50% for 200ms, sags to 70% for up to 0.5 seconds, and sags to 80% for up to 1 second.

Slim Line Key Features



- Lightweight and compact in size
- Wide power range: 10W-240W
- Universal input: 10W to 90W: 85-264V AC/100-370V DC 120W and 240W: 85-264V AC/100-350V DC
- Power Factor Correction for 60W to 240W (EN61000-3-2)
- Meets SEMI F47 Sag Immunity (120W & 240W only)
- Approved for Class 1, Div. 2 Hazardous Locations
- Overcurrent protection, auto-reset
- Overvoltage protection, shut down
- Spring-up Screw Terminal type, IP20
- DIN rail or panel surface mount
- Approvals:

CE Marked ΤÜV c-UL, UL508 UL1310 (PS5R-SB, -SC, -SD) UL1604 EN 50178:1997 LVD: EN60950:2000

EMC: Directive EN61204-3:2000 (EMI: Class B, EMS: Industrial)









PS5R Slim Line





10-Watt/15-Watt Power Supply

Part Number	Rated Voltage	Rated Current
*PS5R-SB05	5V DC	2.0A
PS5R-SB12	12V DC	1.2A
PS5R-SB24	24V DC	0.65A

^{*}Total output: 10W



30-Watt Power Supply

Part Number	Rated Voltage	Rated Current
PS5R-SC12	12V DC	2.5A
PS5R-SC24	24V DC	1.3A



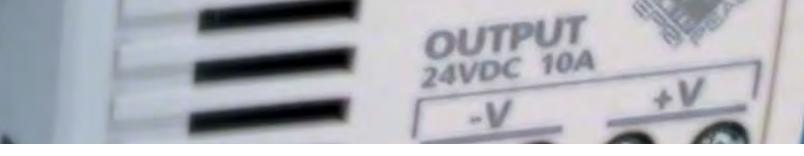
60-Watt Power Supply

Part Number	Rated Voltage	Rated Current
PS5R-SD24	24V DC	2.5A



90-Watt Power Supply

Part Number	Rated Voltage	Rated Current
PS5R-SE24	24V DC	3.75A



www.idec.com/powersupply



120-Watt Power Supply

Part Number	Rated Voltage	Rated Current
PS5R-SF24	24V DC	5A



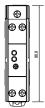
240-Watt Power Supply

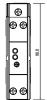
Part Number	Rated Voltage	Rated Current
PS5R-SG24	24V DC	10A


Slim Line Dimensions

PS5R-SB05 (10W) PS5R-SB12/SB24 (15W)

90.0mm Height Width 22.5mm Depth 95.0mm

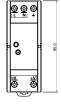







PS5R-SC12/SC24 (30W) PS5R-SD24 (60W)


95.0mm Height Width 36.0mm Depth 108.0mm






PS5R-SE24 (90W)

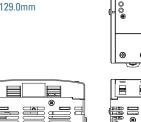
Height 115.0mm Width 46.0mm Depth 121.0mm





PS5R-SF24 (120W)

Height 115.0mm Width 50.0mm 129.0mm Depth



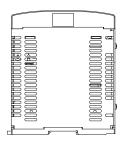





⊕ ⊕ ⊕

PS5R-SG24 (240W)

Height 125.0mm Width 80.0mm Depth 149.5mm







Standard Model Key Features



- Wide Power Range: 7.5W-240W
- Universal input: 7.5W-50W: 85-264V AC/105-370V DC 100W: 85-132V AC/170-264V AC 240-370V DC (selectable) 75W, 120W, 240W: 85-264V AC/110-350V AC
- Overcurrent/Overvoltage Protection
- Power Factor Correction (75W, 120W, 240W models) EN61000-3-3 EN61000-3-2
- Voltage adjustment ±10%
- Spring-up Screw Terminal, IP20 (finger-safe)
- DIN rail or panel surface mount
- Approvals:

CE marked UL 508 Listed UL, c-UL TÜV approved **EMC Directives:**

> EN50081-2 EN50082-2

> > EN61000-6-2

LVD EN60950:2000







Standard Power Supplies



7.5-Watt Power Supply

Part Number	Rated Voltage	Rated Current
PS5R-A05	5V DC	1.5A
PS5R-A12	12V DC	0.6A
PS5R-A24	24V DC	0.3A



15-Watt Power Supply

Part Number	Rated Voltage	Rated Current
*PS5R-B05	5V DC	2.5A
PS5R-B12	12V DC	1.2A
PS5R-B24	24V DC	0.6A

*Total output: 12.5W



30-Watt Power Supply

Part Number	Rated Voltage	Rated Current
PS5R-C12	12V DC	2.5A
PS5R-C24	24V DC	1.3A



50-Watt Power Supply

Part Number	Rated Voltage	Rated Current
PS5R-D24	24V DC	2.1A



75-Watt Power Supply

Part Number	Rated Voltage	Rated Current
PS5R-Q24	24V DC	3.1A



100-Watt Power Supply

Part Number	Rated Voltage	Rated Current
PS5R-E24	24V DC	4.2A





120-Watt Power Supply

Part Number	Rated Voltage	Rated Current
PS5R-F24	24V DC	5A



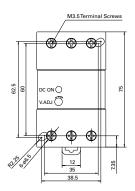
240-Watt Power Supply

Part Number	Rated Voltage	Rated Current
PS5R-G24	24V DC	10A

Standard Power Supply Dimensions

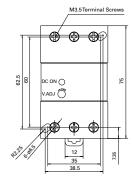
PS5R-A (7.5W)

Height 75.0 mm Width 45.0 mm Depth 70.0 mm



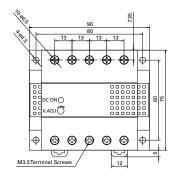
PS5R-B (15W)

Height 75.0 mm Width 45.0 mm Depth 95.0 mm



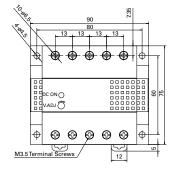
PS5R-C (30W)

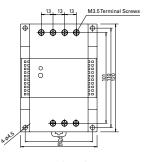
Height 75.0 mm Width 90.0 mm Depth 95.0 mm



PS5R-D (50W)

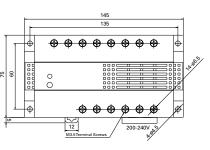
Height 75.0mm Width 90.0mm Depth 95.0mm





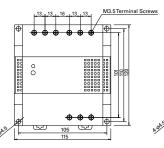
PS5R-Q (75W)

Height 120.0mm Width 85.0mm Depth 140.0mm



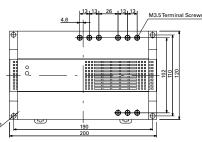
PS5R-E (100W)

Height 75.0mm Width 145.0mm Depth 95.0mm



PS5R-F (120W)

Height 120.0mm Width 115.0mm Depth 140.0mm



PS5R-G (240W)

Height 120.0mm Width 200.0mm Depth 140.0mm

Metal Series Key Features



- Slim Style
- Wide Power Range: 10W-300W
- Universal input: 10W-30W: 85-264V AC/105-370V DC 50W-300W: 85-264V AC/105-350V DC
- Screw Terminals, IP20 (fingersafe)
- Power Factor Protection EN61000-3-2 EN61000-3-3 (50W to 300W models)
- Overcurrent/Overvoltage protection
- Voltage ±10% adjustment
- DIN rail or panel surface mount
- Approvals:

CE marked UL508 listed EN50178 compliant **EMC Directives** EN50081-2 EN61000-6-2 LVD EN60950:2000







PS3L Metal Power Supplies



10-Watt Power Supply

Part Number	Rated Voltage	Rated Current
PS3L-A05AFF	5V DC	2A
PS3L-A12AFF	12V DC	0.9A
PS3L-A24AFF	24V DC	0.5A



15-Watt Power Supply

Part Number	Rated Voltage	Rated Current
PS3L-B05AFF	5V DC	3A
PS3L-B12AFF	12V DC	1.4A
PS3L-B24AFF	24V DC	0.7A



30-Watt Power Supply

Part Number	Rated Voltage	Rated Current
PS3L-C05AFF	5V DC	6A
PS3L-C12AFF	12V DC	2.5A
PS3L-C24AFF	24V DC	1.3A



50-Watt Power Supply

Part Number	Rated Voltage	Rated Current
PS3L-D12AFF	12V DC	4.3A
PS3L-D24AFF	24V DC	2.2A



100-Watt Power Supply

Part Number	Rated Voltage	Rated Current
PS3L-E12AFF	12V DC	8.5A
PS3L-E24AFF	24V DC	4.5A



www.idec.com/powersupply



150-Watt Power Supply

Part Number	Rated Voltage	Rated Current
PS3L-F12AFF	12V DC	13A
PS3L-F24AFF	24V DC	6.5A




300-Watt Power Supply

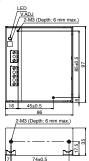
Part Number	Rated Voltage	Rated Current
PS3L-G24AFF	24V DC	12.5A

Metal Power Supply Dimensions

PS3L-A (10W)/PS3L-B (15W)

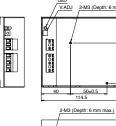
97.0mm Height Width 35.0mm Depth 86.0mm






PS3L-C (30W)

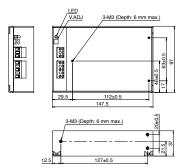
Height 96.0mm 35.0mm Width 114.5mm Depth



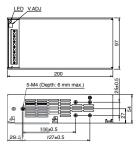


PS3L-D (50W)

Height 97.0mm Width 37.0mm Depth 147.5mm



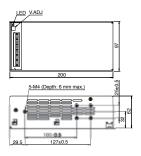




PS3L-E (100W)

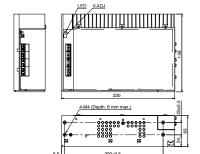
97.0mm Height Width 54.0mm 200.0mm Depth





PS3L-F (150W)

Height 97.0mm Width 62.0mm 200.0mm Depth



PS3L-G24 (300W)

158.0mm Height Width 63.0mm Depth 230.0mm



PS9Z mounting brackets





PS9Z bracket attached to power supply



PS9Z-3E4D mounting bracket



Product Support

Technical support:

support@idec.com

Sales support:

sales@idec.com

800.262.IDEC www.idec.com

Optional Accessories

PS5R-S Panel Mounting Brackets Part Numbers

Power Supply	Bracket
PS5R-SB	PS9Z-5R1B PS9Z-5R2B
PS5R-SC PS5R-SD	PS9Z-5R1C
PS5R-SE	PS9Z-5R1E
PS5R-SF PS5R-SG	PS9Z-5R1G

Used to mount PS5R-Slim Series to panel surface

PS3L DIN Rail Mounting Brackets Part Numbers

Bracket
PS9Z-3E4C
PS9Z-3E4D
PS9Z-3E4F

Used to mount PS3L series power supplies to 35mm DIN rail

PS5R-S, PS5R, PS3L 35mm DIN Rail

	Description	Part Number
DI	N Rail (1000mm)	BNDN1000 (10.5mm high)
D	IN Rail End Stop	BNL5 (small) BNL6 (medium)

DEC Think Automation and beyond...

USA

IDEC Corporation Tel: (408) 747-0550 opencontact@idec.com

Canada IDEC Canada Ltd. Tel: (905) 890-8561 sales@ca.idec.com

Australia IDEC Australia Pty. Ltd. Tel: +61-3-9763-3244 sales@au.idec.com

Japan **IDEC Corporation**

Tel: +81-6-6398-2571 products@idec.co.jp

United Kingdom IDEC Electronics Ltd. Tel: +44-1256-321000 sales@uk.idec.com

Germany

IDEC Elektrotechnik GmbH Tel: +49-40-253054-10 service@idec.de

www.idec.com

Hong Kong IDEC (H.K.) Co., Ltd. Tel: +852-2803-8989 info@hk.idec.com

China/Beijing IDEC (Beijing) Corporation Tel: +86-10-6581-6131

idec@cn.idec.com

China/Shanghai IDEC (Shanghai) Corporation Tel: +86-21-5353-1000 idec@cn.idec.com

China/Shenzhen **IDEC (Shenzhen) Corporation** Tel: +86-755-8356-2977

Singapore IDEC Asia Pte. Ltd. Tel: +65-6746-1155 info@sg.idec.com

Taiwan IDEC Taiwan Corporation Tel: +886-2-2698-3929 service@tw.idec.com

©2007 IDEC Corporation. All Rights Reserved. Catalog No. PS9Y-B100-2 3/07 12K